Adobe Experience Manager Translation Connector



Adobe Experience Manager

About the Connector

- Acclaro service integration with Adobe Experience Manager (AEM)
- Enables clients to have their sites professional translated by Acclaro in an safe and efficient manner.
- Clients can select and submit source content for translation, then receive back completed target language pages in AEM



Step 1 AEM Multilingual Readiness Checklist:

- ✓ Is your AEM site currently localized for any global markets?
- ✓ What are your target language needs?
- Are you developing your site in-house or are you using a 3rd party web development agency and/or Adobe consultants?
- ✓ If you've done AEM site translation before, have you:
 - Had any quality issues you'd like to avoid moving forward?
 - Run into any problems with technically managing translations and source content updates?

Step 2 Request My Acclaro Portal Access for an API Token

My acclaro

Dashbadari
Orders
API
Connectors

Externess Guids
Takes
Connectors

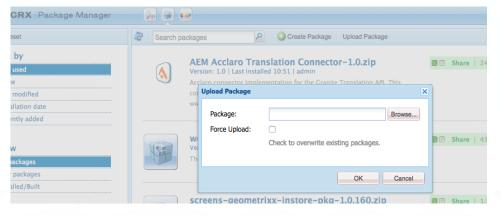
Web Token

Kers is a web token for this account. Use copy and pasts to load it into the application you wish to authorize. **Provide Web Token**Hare is a web token for this account. Use copy and pasts to load it into the application you wish to authorize. **Provide Web Token**Hyou have accidentally revealed your web taken so that it is no longer secret, you may reveale that token so that it cannot be used by any unauthorized person.

Taken to reveale:

Reveale:

Step 3 Install by Uploading the Zip Package and Pressing "install"



Step 4 Configure AEM Translation Settings

Cloud Services > Translation Integration

Default configuration - Geometrixx Samples

Translation Framework Configuration | Edit | Go to Translation Integration Framework

Translation Framework Settings

\sim	Sites	
a-)		Translation Workflow: Human Translation
		Translation Provider: Acclaro Connector
<u> </u>		Content Category: general
		Translate Tags: true
		Translate page assets: Using Sites translation workflow
		Auto-execute Translation: false
		Translate Component Strings: true

Step 5 Connect to Acclaro with 'My Acclaro' API token

~	ation Connector Settings Edit Component	K	
	Acclaro Translation Conner	tor Settings	
	# Home API Base URL	The base url for the Home API	
	Token		
		Acclaro API Token	
	Target Directory for Preview content:	Make sure to enable preview in the Web console for the Acclaro Translation Factory	
		OK Cancel	

Step 6 Select the Site You Want to Translate, Then Target Languages to 'Create' New Translation Projects

References ~						Services						
< REFERENCES			Campaigns	>	Clamb a	inglish	>	-	Toolbar	>		Banking Services
LANGUAGE COPIES					Cel/Mi	-		-				-
anking Services pdated 6 years ago	EN	1	Screens	>	Colored I	rançais	>		Products	>	SINCE B	Certification Services
		1.00	Community Sites	>	CHIMNE C	Deutsch	>		Services	>		Strategic Consulting
reate & Translate	~	8 	Geometrixx Outdoors S	>	-	ispañol	>	-	Company	>		
Select languages	~	<u>~ </u>	Geometrix Outdoors M	>	Cel TAN	taliano	>	-	Events	>		
× French × German		-	Geometrixx Demo Site	>	Colonia	日本語	>	0100/7FE #	Support	>		
× Italian		-	Geometrixx Media	>	Colonia I	简体中文	>		Community	>		
Select all sub-pages		-	Geometrix Gov	>				1.1	GeoBlog			
roject		-	We.Retail									
Create a new translation project	~	10										
ite												
Documenation_Project												
Nultiple translation projects will b	e											

Step 7 Add or Delete Content From Translation Job Before Submission to Acclaro

	+ Add							Translation Job	>			
	Title	×						Select Path	n			
ē	Banking Services	8	Conte	ent / Geometrixx Dem	no Site	/ Englis	sh					
Q	train_man_workin	Q	-	Screens	>	0	English	>				
O ji	airport_gate.jpg			communities	>	STATES A	Français	>	-	Delete		
O	meeting_notes.jpg		÷.,	Community Sites		STORES .	Deutsch	>			Translation Job	
	Assets Metadata			Community Components	>	STATES A	Español	>	-	Title	Path Status Status	2
	Tags Metadata			Catalog Blueprints	>	STATES OF	Italiano	>		Banking Services	/content/launches/2017/04/27/translation_reviewfrench1/content/geometrixx/fr/services/banking Update Draft	t
i.	Component String		×	Geometrixx Outdoors Site	>	Same a	日本語	>	Q	train_man_working.jpg	/content/dam/geometrixuffr/travel/train_man_working.jpg New Draft	t
				Geometrixx Outdoors M	>	-	简体中文	>	ø	airport_gate.jpg	/content/dam/geometrixx/fr/travel/airport_gate.jpg New Draft	ł
			¢.	Geometrixx Demo Site	>				ø	meeting_notes.jpg	/content/dam/geometrixx/fr/travel/meeting_notes.jpg New Draft	ł
			-	Geometrixx Media	>				ø	Assets Metadata	New Draft	ε
			-	Geometrixx Gov	>					Tags Metadata	New Draft	t
			1	We.Retail						Component Strings	New Draft	t

Step 8 In the New Project Folder, Confirm Final Project **Details and Select "start" to Send to Acclaro**

French

Translation Summary			-
Administrator	0	Status	Request So Start
Language French		Pages	Import
Provider Acclaro Connector	Q	Assets	 Export Due Date
Method Human Translation	Ē	Content Fragments	🖋 Rename
	e	I18n Dictionaries	0
	••••	Tags	0

Select 🕂 Add Tile

















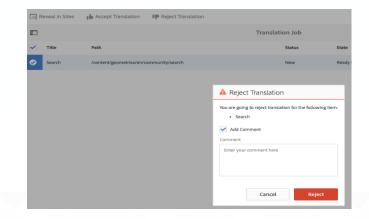
Step 9 Track Order Status in My Acclaro & in Translation Job Tab

🔕 my acclaro	Adobe Experience Manager	
Dashboard Orders API Connectors	Select 🕂 Add Tile	
View All Details Create	Translation Summary	Translation Job
Q Order ID: 18600 Status: In Preparation		
Order Information Files Comment O Order	Administrator	Status Translation in progress
Order 27-Apr-2017 Order Name: French [FR] Due Date: Delivery Notification:	Language French	Pages 1
© Contacts	Provider Acclaro Connector	Assets 0
Solutions Engineer: Michael Harris VP Operations: Rachel Ferris Director of Product: Ur A Frimere	Method Human Translation	Content Fragments 0
O Files		II8n Dictionaries 0
Source Language: English (US) Source File: Banking_Services.xml (2.5KB) Words: - Target Language(s): French (France)	•••	Tags 0

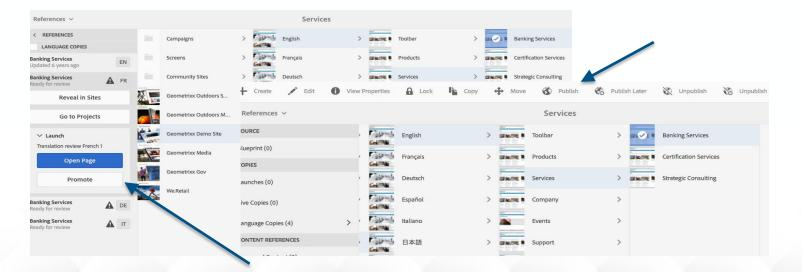
Step 10 Check Received Translations in 'Ready for Review' Status

Translation Summary	Translation Job	\sim				
Administrator	Status	Ready for review	←			
Language French	Pages	1				
Provider Acclaro Connector	O Assets	0				
Method Human Translation	Adobe Experie	nce Manager				
	.=			Translation Job		
	Title	Path		Status	State	
	Search	/content/geometr	rixx/en/community/search	New	Ready for review	

Step 11 If Edits are Needed, Reject the Translation with Comments; Acclaro Will Review & Resolve



Step 12 Publish & Promote Translated Pages



Access 'My Acclaro' Anytime to Track Translations or to Submit Manual Orders

My Acclaro | Ann Scott

							* *
d Tracker All Words 🎔 All Orders 🎔 All Time 🗸	Order Tracker (60 Total)					All Orders 🗸	All Time 🗸 🖸
	Order Name	Words	Cost	Submitted	Due	Status	
All Languages ∽ 243.8K	Campaign in two additional languages French Transcription of I External Interview 2017 monthly UI updates, FEB Program Playbook Contact Forms Launch Material	35.6K 3.0K 40.2K 30.0K 385 500	\$6,470.80 \$768.08 \$442.20 \$330.00 \$294.30 \$231.00	28-jun-2017 15-May-2017 15-May-2017 16-May-2017 28-jun-2017 19-jul-2017	30-Jun-2017 7-Jun-2017 27-May-2017 21-May-2017 29-Jun-2017 25-Nov-2017	 In Progress Complete Complete Complete In Progress Complete 	ø
scclaro Team (4)	Language Tracker (44 Total)					All Orders 🗸	All Time 🗸 🛙
	Language	Words		Percentage	Language by %		1
Operations Manager	Dutch	452		7.3%			
Amy Murphy	French (Canada)	452		7.3%			
914-468-0200	French (France)	452		7.3%			
info@acclaro.com	German (Germany)	452		7.3%			
	Spanish (Spain)	452		7.3%			
*	Japanese	455		7.3%			0
te New Order	Order Files Pick Up 💙		Cor	npleted 🌱 All Time 🗸	Invoices		All Time
	Order Name		Files	Size			
	LQA for June Release		15	1.1MB	UNPAI	D PAID	ALL
	Translation Updates December 2016		11	19.7KB			
Drag and Drop File(s)	Translation Updates January 2017		1	170.6KB	1	6	7
Upload File(s) box 🗱 🔥 🏋				e			

Acclaro AEM Consulting Services

- Multilingual site readiness review
- ✓ WPML settings configuration
- Pseudo-localization testing
- Translation process workflow recommendations
- ✓ AEM development localization services

